

Product Information

SU3-ENSEMBLE • CompactPCI® Serial Isolated RS-485 & RS-232 I/F Eight Port UART Modular Design



Short Description

The SU3-ENSEMBLE is a peripheral slot card for CompactPCl® Serial systems, based on a PCl Express® octal UART. The board can be individually populated with up to eight isolated transceivers, either RS-485 or RS-232, in any order. The transceiver modules are optionally available with RJ45, Micro-D or D-Sub front panel connectors.

A 4HP front panel is sufficient for up to four transceiver modules with RJ45 and/or Micro-D connectors. For up to eight modules the SU3-ENSEMBLE is available with an 8HP F/P. Transceiver modules with a D-Sub connector may require up to 12HP front panel width, dependent on the total number of ports, and are typically attached via flat cables.



SU3-ENSEMBLE • 8-Port 8HP Assembly RJ45

Feature Summary

Feature Summary

CompactPCI® Serial

- PICMG[®] CompactPCI[®] Serial (CPCI-S.0) standard
- ► Single size Eurocard 3U 4HP 100x160mm²
- Suitable for CompactPCI[®] Serial peripheral slot (PCI Express[®] enabled)
- ► CompactPCI[®] Serial backplane connector P1 for PCI Express[®], single lane link
- ► Option CompactPCI® Serial backplane connector P6 for even more mechanical ruggedness

UART

- Pericom[®] PCI Express[®] octal UART PI7C9X7958
- ► High performance 950-class UARTs
- ▶ 16C550 software compatible
- ▶ 128-Byte FIFO for each transmitter/receiver
- Baud rate up to 15Mbps
- XON/XOFF in-band flow control
- CTS/RTS out-of-band control
- Driver enable signal for PartyLine operation
- Data frame 5, 6, 7, 8 and 9 bits
- Clock prescaling 4 to 46
- ▶ 14.4756MHz UART clock
- ▶ 50.0000 MHz clock option for highest RS-485 data rates available (SU5-ENSEMBLE)
- ► Windows® WHQL device driver support
- QNX driver support

Feature Summary

RS-485 Transceiver Modules

- Choice of three front panel connector types
- ► SUF-RS485 Micro-D (20mm width module)
- ► SUH-RS485 RJ45 (20mm width module)
- ► SUJ-RS485 D-Sub 9-pos. (31mm width module)
- ▶ 5kV rms isolation barrier RS-485/RS-422 transceivers (Analog Devices ADM2682)
- Configurable as half- or full-duplex
- ▶ ±15 kV ESD protection on RS-485 input/output pins
- Transceiver data rate 16Mbps max.
- Connect up to 256 nodes on one PartyLine bus (driver enable control via dedicated UART mode select outputs)
- Open- and short-circuit, fail-safe receiver inputs
- ► High common-mode transient immunity >25 kV/μs
- Thermal shutdown protection
- Suitable e.g. for industrial fieldbus applications

RS-232 Transceiver Modules

- Choice of three front panel connector types
- SUE-RS232 Micro-D (20mm width module)
- ► SUG-RS232 RJ45 (20mm width module)
- ► SUI-RS232 D-Sub 9-pos. (31mm width module)
- 2.5kV Isolation barrier RS-232 transceivers (Analog Devices isoPower)
- ► Transceivers meet EIA/TIA-232-E specifications
- ► High data rate > 460kbps (each board tested @921.6kbps)
- ▶ ±8 kV/±15 kV ESD protection on transceiver input/output pins
- High common-mode transient immunity >25 kV/μs
- Suitable for high noise data communications and diagnostic ports

© EKF -4- ekf.com

Feature Summary

Front Panel I/O

- ▶ Up to 4 transceiver modules RJ45 and/or Micro-D within 4HP front panel width
- ▶ Up to 8 transceiver modules RJ45 and/or Micro-D within 8HP front panel width
- ▶ Up to 6 transceiver modules D-Sub within 8HP front panel width (flat cable attachment, front handle replaced by screw lock)
- Any mix of transceiver modules together with custom specific front panel design, up to 12HP width

Environment, Regulatory

- Designed & manufactured in Germany
- Certified quality management according to ISO 9001
- Long term availability
- Rugged solution (coating, sealing, underfilling on request)
- Custom specific modifications on request
- RoHS compliant
- \rightarrow Operation temperature -40°C to +85°C (industrial temperature range)
- ► Storage temperature -40°C to +85°C, max. gradient 5°C/min
- ► Humidity 5% ... 95% RH non condensing
- ► Altitude -300m ... +3000m
- Shock 15g 0.33ms, 6g 6ms
- Vibration 1g 5-2000Hz
- ► MTBF 53.1 years (SU3 board w/o transceiver modules)
- EC Regulations EN55022, EN55024, EN60950-1 (UL60950-1/IEC60950-1)

items are subject to changes w/o further notice

Please note: If an EKF product was labelled with this contact support@ekf.com for availability of additional usage.

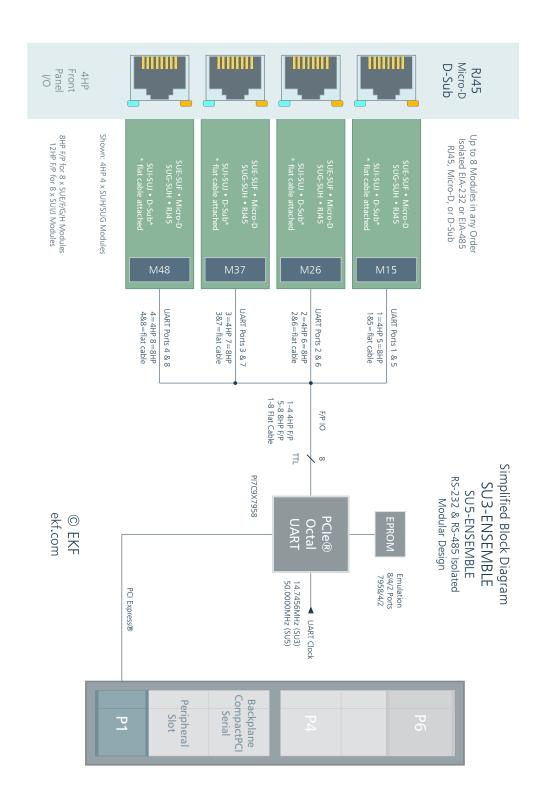


special sign according to ISO 7010 M002, please documentation which may be important for proper



SU3-ENSEMBLE w. 6 x D-Sub Transceiver Modules (8HP Front Panel)

Block Diagram



www.ekf.com/s/su3/img/su3 blk.pdf

Theory of Operation

The SU3-ENSEMBLE is equipped with the Pericom PI7C9X7958 PCI Express® octal UART, which is suitable for asynchronous baud rates up to 15Mbps. All TTL level UART channels are wired to four 2.0mm pitch 2x10 position sockets, each capable to carry one or two transceiver modules by means of a suitable board-to-board stacker or micro ribbon flat cable assembly.

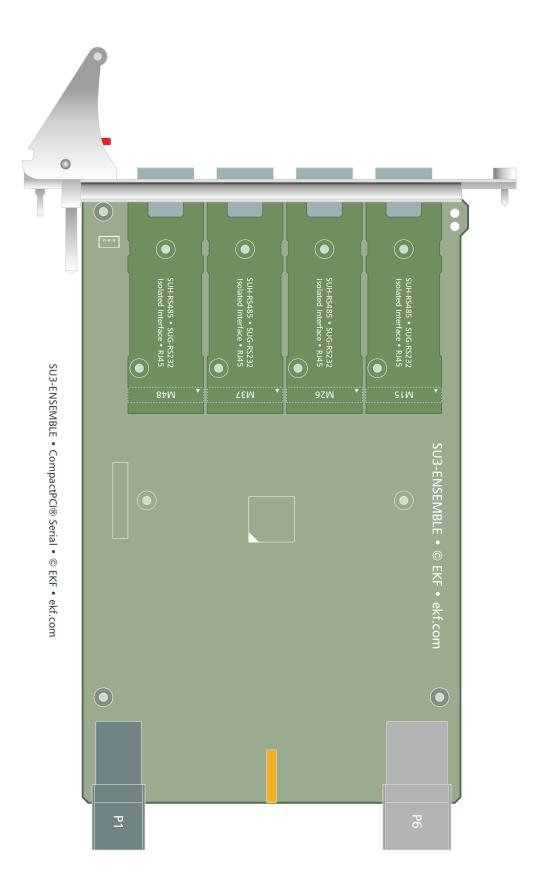
Up to four transceiver modules 1-4 can be populated on a SU3-ENSEMBLE which is provided with a 4HP front panel. These modules must be mounted with their component side down (towards the carrier card PCB).

For up to eight transceiver modules, the SU3-ENSEMBLE must be equipped with an 8HP front panel. The additional transceiver modules 5-8 must be mounted congruent on top of the modules 1-4, however with their component side up (modules back-to-back). This method is suitable for 20mm width transceiver module, provided with an RJ45 or Micro-D front panel connector.

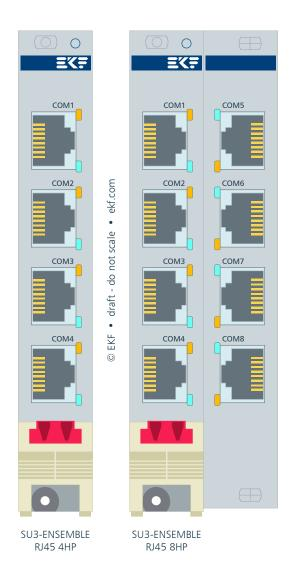
Transceiver modules with D-Sub front panel connector however exhibit a width of 31mm, due to the D-Sub connector dimensions. Hence, a flat cable assembly will be in use for attachment of D-Sub modules.



Component Orientation




Front Panel




F/P shown for 4x/8x modules w. RJ45 connector

triple color LEDs assigned to each connector/port for detailed description please refer to the SUE-SUJ module documentation



Typical front front panels 4/8/12HP

Any combination and count up to eight of SUE - SUJ modules can be realized on customers request



12HP Front Panel w. 16 x Micro-D (Assembly w. 2 x SU3-ENSEMBLE)

Module Overview

Transceiver Modules Available						
Front Connector	Isolated I/F	Module Width	Ordering No.			
D-Sub 9-pos.	EIA-232	31mm	SUI-xxxx-RS232			
D-Sub 9-pos.	EIA-485	31mm	SUJ-xxxx-RS485			
Micro-D 9-pos.	EIA-232	20mm	SUE-xxxx-RS232			
Micro-D 9-pos.	EIA-485	20mm	SUF-xxxx-RS485			
RJ45 8-pos.	EIA-232	20mm	SUG-xxxx-RS232			
RJ45 8-pos.	EIA-485	20mm	SUH-xxxx-RS485			

Modules with 20mm front width will be attached directly to the SU3-ENSEMBLE, which allows up to 4 front panel connectors vertically assigned for a 4HP fron panel (8 connectors with 8HP front panel width). D-Sub modules (31mm width) typically require a flat cable attachment, and can be mounted to the front panel either horizontally or vertically grouped.





SUF-RS485 • SUE-RS232 • Micro-D Connector



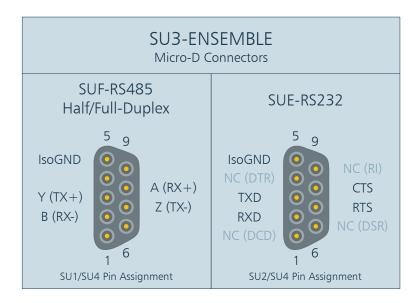
SUH-RS485 • SUG-RS232 • RJ45 Connector



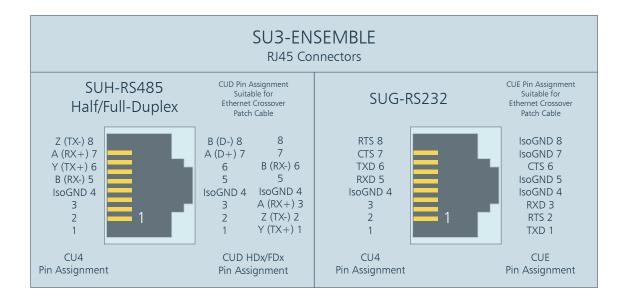
SUJ-RS485 • SUI-RS232 • D-Sub Connector

Front Panel Connectors

The SU3-ENSEMBLE can be populated with up to 8 transceiver modules with RJ45 and/or Micro-D I/O connectors, for a front panel width of 4HP or 8HP. These modules can be mixed at customers discretion, however not all front panel versions may be available from stock.



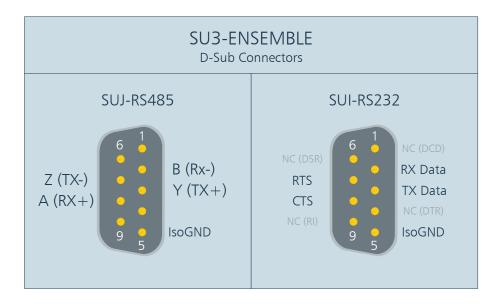
IsoGND is the reference ground for all signals of a particular I/O connector, isolated from the board and system logic GND, and from Shield (panel/chassis), and also from other transceiver modules.



Standard versions of the SU3-ENSEMBLE use the CU4 pin assignment to provide an easy migration path for CU4/SU4 users. Alternate RJ45 pin assignments may be useful for new applications and are available on customer request.

SU3-ENSEMBLE • CompactPCI® Serial • Isolated RS-485 & RS-232

The SU3-ENSEMBLE can be also used with transceiver modules equipped with the popular D-Sub I/O connector. This may require a front panel width of 8HP or 12HP.



Standard versions of the SU3-ENSEMBLE use the CU4 pin assignment to provide an easy migration path for CU4/SU4 users. SUJ was designed to allow any pinout (available on customer request only).

Sockets M15 - M48

The SU3-ENSEMBLE is equipped with four pass-through sockets, each wired to 2 UART channels, suitable for attachment of up to eight EKF SU*-series transceiver modules.

A mezzanine transceiver module connects to the the SU3-ENSEMBLE sockets M15-M48 via pin stackers. Two transceiver modules can be attached this way to any one socket. Transceiver modules 1-4 must be mounted with their component side down, facing towards the SU3-ENSEMBLE PCB. Optional transceiver modules 5-8 must be mounted on top of the modules 1-4, but with their component side up (transceiver modules back to back).

As an alternate, transceiver modules can be attached by a flat cable assembly to the sockets M15-M48. This is recommended for D-Sub connector transceiver modules with a width of 31mm.

M15 - M48 • TTL-Level Serial I/O 2.00mm Socket Strip 2 x 10 (251.1.0210.10.09)					
	+5V	1	2	GND	
ek 1 2 2 2 2 2 2 2 2 2 2 2 2 2 2 2 2 2 2	RTS# (1-4)	3	4	RXD (1-4)	
ekf.	TXD (1-4)	5	6	+3.3V	
0.09	DE (1-4)	7	8	CTS# (1-4)	
251.1.0210.10.09	RE# (1-4)	9	10	GND	
1.1.0	RE# (5-8)	11	12	GND	
	DE (5-8)	13	14	CTS# (5-8)	
© 20	TXD# (5-8)	15	16	+3.3V	
2.00mm	RTS# (5-8)	17	18	RXD (5-8)	
Socket	+5V	19	20	GND	

Driver enable (DE) and receiver enable (RE#) are required for RS-485 mezzanines configured for half-duplex (PartyLine) operation. The driver enable signal is generated by the on-board Pericom UART in conjunction with the Pericom driver software.

CompactPCI® Serial Backplane Connector

The SU3-ENSEMBLE is equipped with a PCI Express® based UART (Gen1 single lane). The card can be inserted in any PCIe® enabled peripheral slot of the CompactPCI® Serial backplane for proper operation.

	P1 CompactPCI® Serial Peripheral Slot Backplane Connector EKF Part #250.3.1206.20.02 • 72 pos. 12x6, 14mm Width											
P1	А	В	С	D	Е	F	G	Н	I	J	K	L
6	GND			GND			GND			GND		
5	PE TX00+	PE TX00-	GND	PE RX00+	PE RX00-	GND		PE TX01-	GND	PE RX01+	PE RX01-	GND
4	GND	USB2+	USB2-	GND	PE CLK+	PE CLK-	GND	SATA TX+	SATA TX-	GND	SATA RX+	SATA RX-
3	USB3 TX+	USB3 TX-	GA0	USB3 RX+		GA1		SATA SDO	GA2	SATA SCL	SATA SL	GA3
2	GND	I2C SCL	I2C SDA	GND	RSV	RSV	GND	RST#	WAKE#	GND	PE EN#	SYS EN#
1	+12V	STBY	GND	+12V	+12V	GND	+12V	+12V	GND	+12V	+12V	GND

pin positions printed white/grey: not connected

Driver Software

UART drivers are available for download from the EKF website e.g. at https://www.ekf.com/s/su3/drv/.

Related Products



Related Links					
SUE-SUJ Isolated Transceiver Modules RS-232 & RS-485	www.ekf.com/s/sue-suj/sue-suj.html				
SU1-TWIST Isolated RS-485	www.ekf.com/s/su1/su1.html				
SU2-BALLAD Isolated RS-232	www.ekf.com/s/su2/su2.html				
SU4-SOPRANO RS-232/232 Selectable	www.ekf.com/s/su4/su4.html				
SUA-RIO Rear I/O Isolated RS-232	www.ekf.com/s/sua/sua.html				
SUB-RIO Rear I/O Isolated RS-485	www.ekf.com/s/sub/sub.html				
CompactPCI® Serial UART Solutions	www.ekf.com/s/serial.html#SU				
CompactPCI® Classic UART Solutions	www.ekf.com/c/ccom/ccom.html				
XMC Module UART Solutions	www.ekf.com/d/dcom.html				

Ordering Information

Ordering Information

For popular SU3-ENSEMBLE SKUs please refer to www.ekf.com/liste/liste_21.html#SU3



SU3-045x-ENSEMBLE w. 4 x RJ45 Transceiver Modules (4HP Front Panel)

Ordering Number Key SU3-abcd-ENSEMBLE (Availability on Request)					
a	0 EKF standard product				
	45	4HP front panel for 4 x RJ45			
	63	8HP front panel for 6 x D-Sub			
bc	bc 83	12HP front panel for 8 x D-Sub			
	85	8HP front panel for 8 x RJ45			
d	0-4 (6/8)	assembly configuration (number of RS-485 ports, others RS-232)			

High Performance Embedded

Industrial Computers Made in Germany boards. systems. solutions.

Document No. 9229 • 29 July 2020

